My Sun Life HK -

Group Health

Mobile App Registration Guide

Managing your group health benefits and claims in the palm of your hand

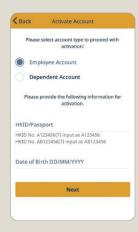
Account Registration

Use your personal email as username easier to remember, faster to sign in

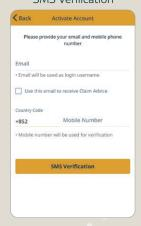
1 Click 'Register' and accept the terms and conditions



Enter your personal information as required on screen



3 Provide your email and mobile number and click "SMS Verification"



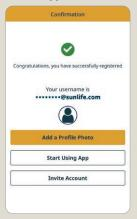
4 Enter the One-Time Pin (OTP) sent to your mobile phone and click "Submit"



5 Set your password



6 Start to use or invite insured dependent(s) aged 18 or above to install and register the app



Upon successful registration, you can access:



eClaim Submission

You may now submit outpatient claim application in HKD under Clinical Expenses Benefit electronically.



Claim History

You may view your claim records for the last 12 months.



Electronic Medical card

The app embeds your medical card so you don't need to bring the physical medical card for panel doctor visit.



Panel Doctor Search

This enables you to check doctor(s) contact information, locate nearby panel doctors on map and bookmark your favourite doctor(s).



Benefit Schedule

View your benefits and coverages on one page. You can plan medical spending budget better.



Membership Certificate

You can download your Membership Certificate from "Document Download" to view your personal information.

Sun Life

永明金融









Life · Health · Wealth · Pension Solutions

